SYLLABUS FOR NURSERY <u>APRIL-MAY</u> <u>E.P.L.</u>

EXERCISE OF PRACTICAL LIFE Good Manners

- ☆ Good Morning
- \Rightarrow How are you ?
- ☆ Good bye.
- ☆ Thank you.
- ☆ Sorry
- ☆ Please.
- ☆ Excuse me.
- ☆ Pray to God.
- \Rightarrow Brush your teeth.
- \Rightarrow Bath regularly.
- \Rightarrow Wear clean clothes.
- \Rightarrow Comb your hair.
- \Rightarrow Cut nails regularly.
- \Rightarrow Exercise daily.
- \Rightarrow Wash your hands before eating.
- \Rightarrow Drink lots of water.
- \Rightarrow Eath fresh and healthy food.
- \Rightarrow Making the Line.

EXPERIENCE SECTIONS

Fruits, Vegetables, Flowers, Leaves, Stone

MAY - JUNE SUMMER VACATION HOME WORK

(English)	: Page No. 14 to 25 All for kids Capital Letters
(Maths)	: Page No. 12 to 21 Count and Write.
(Hindi)	: ist u6E5 Is11 ∨k∨ks∨{kj fy[kaA

APRIL - MAY

ENGLISH (WRITING)

- ☆ Capital Letters : A to H (With Picture)
- Action Words : Stand, Sit, Walk, Jump, Dance, Clap, Write, Play

MATHS (WRITING)

- \Rightarrow Writing of numbers : 1, 2 and 3
- \Rightarrow 1 10 (Oral) with objects. Chalk, Pen, Flash, Cards etc.

HINDI (WRITING)

- ☆ ∨] ∨k] b] bZ ∨{kjka dks fy [kukA
- ☆ v lsb2rd v{kjkadksigpkuukA

<u>JUNE</u>

ENGLISH (WRITING)

- ☆ Capital Letters : I to N (With Picture)
- Action Words : touch, smile, cry, take, give, open, close, run

MATHS (WRITING)

 \Rightarrow Writing of numbers : 4 and 5

HINDI (WRITING)

☆ m ∨k§ Å ∨{kjkadksigpkuuk , oafy[kukA

JULY

ENGLISH (WRITING)

- ☆ Capital Letters : O to T (With Picture)
- \Rightarrow Recognition of the letters A to N.
- \Rightarrow Practice to writing letters A to T.
- \Rightarrow Match the letter with letters.
- $\stackrel{\text{\tiny these}}{\to}$ Match the letter with picture.

Action Words : Eating, drinking, walking, dancing, playing, sitting, standing.

MATHS (WRITING)

- \Rightarrow Practice to write the numbers : 6, 7 and 8.
- \Rightarrow Match the number with number.
- \Rightarrow Oral reading of the number 1 to 10
- ☆ Match the numbers 2, 4, 5, 7, 8 etc.

HINDI (WRITING)

- 🖈 🔄 l s v% rd ds v {kj ka dks i gpkuuk , oa fy [kukA
- ☆ v{kj l sv{kj dksfeykukA
- ☆ I Hkh v{kj vk] b] Å] ,svkfn dksxkøy djukA
- ☆ v{kj lsfp= dksfeykukA
- ☆ v lsv%rd fy[kukA
- ☆ fp= dsigys∨{kj dksfy[kukA

AUGUST

ENGLISH (WRITING)

- ☆ Capital Letters : U to Z (With Picture)
- \Rightarrow Writing of the letters A to Z.
- \Rightarrow Ring all the letters A, F, T, R etc.
- \Rightarrow Write first letter of the picture.
- \Rightarrow Ring first letter of the picture.
- \Rightarrow Write missing letters A to Z.
- \Rightarrow What comes after.
- \Rightarrow See the letter and draw the pictures.

MATHS (WRITING)

- \Rightarrow Write numbers 9 and 10.
- \Rightarrow Writing of numbers 1 to 10.
- \Rightarrow Count the object and write the numbers.

- \Rightarrow Ring the different numbers.
- ☆ Write missing numbers.
- \Rightarrow Ring the correct numbers.
- \Rightarrow What comes after.

HINDI (WRITING)

- ☆ [kkyh txgkadksHkjukA ¼v l s∨‰
- ☆ fp= ds I gh ∨{kj dks xksy djukA
- ☆ ckn okys∨{kj dksfy[kukA
- ☆ v Isv%rd fy[kukA

SEPTEMBER

ENGLISH (WRITING)

- \Rightarrow Writing of the letters A to Z.
- \Rightarrow Match the letter with letters.
- \Rightarrow Match the letter with pictures.
- \Rightarrow Ring all the letters B, F, N, T etc.
- \Rightarrow Ring correct letters of the pictures.
- \Rightarrow Write first letter of the picture.
- ☆ Write missing letters.
- \Rightarrow What comes after.

MATHS (Revision)

- \Rightarrow Writing of the numbers 1 to 10.
- \Rightarrow Match the number with numbers.
- \Rightarrow Match the number with objects.
- \Rightarrow Ring all the numbers 2, 5, 8, 9 etc.
- \Rightarrow Count and write the numbers.
- \Rightarrow Ring the different numbers.
- ☆ Write missing numbers.
- \Rightarrow Ring the correct numbers.

HINDI (Revision)

- ☆ v lsv%rd fy[kukA
- ☆ v{kj lsv{kj dksfeykukA
- ☆ v{kj I sfp= dksfeykukA
- ☆ fp= ds i gys ∨{kj dks fy [kukA
- ☆ İHkh ∨{kj v],] vk\$ _ vkfn dks xksy djukA
- ☆ fp= ds l gh ∨{kj dks xky djukA
- ☆ [kkyh txgkadksHkjukA ¼v ls∨%rd½

OCTOBER

ENGLISH (Writing)

- \Rightarrow Writing of the small letters a, b, c, d, e, f, g, h.
- \Rightarrow Oral reading of the small letters a, b, c, d, e, f, g, h.
- \Rightarrow Ring all the letters b, g, e, f, a etc.
- \Rightarrow Match the letter with letters.
- \Rightarrow Write first letter of the pictures.
- \Rightarrow Match letter with picture.
- \Rightarrow What comes before (____b)

Action Words : kicking, catching, studing reading, writing, giving, tacking

MATHS (Revision)

- \Rightarrow Writing of the numbers 11, 12 and 13.
- \Rightarrow Counting of the numbers : 11, 12 and 13.
- \Rightarrow Tick the bigger objects.
- ☆ Draw as many as (according to numbers)
- \Rightarrow Ring all the numbers 11, 13 etc.
- \Rightarrow What comes before (___12)

HINDI (Revision)

- ☆ d l s ´ rd ds∨{kjkadk mPpkj.k djukA
- ☆ d l sB rd ds∨{kjkadksfy[kukA
- ☆ fp= ds i gys v{kj dks fy [kukA
- ☆ I Hkh ∨{kj d] x] p ∨kfn dks xksy djukA

☆ v{kj l sfp= dksfeykukA

☆ nksv{kj okys'k(n dksmPpkj.k djuk , oafy[kukA kkj] uy] gy] Vc] di] tx] ex] Qy] cl], d½

NOVEMBER

ENGLISH (Writing)

- \Rightarrow Writing of the small letters i, j, k, l, m, n, o, p, q.
- \Rightarrow Oral reading of the small letters i, j, k, l, m, n, o, p, q.
- \Rightarrow Recognition of the letters a to h.
- \Rightarrow What comes after.
- \Rightarrow Write small letter of the picture.
- Oral reading and writing of the letters :-(Three letter words) : CAT, MAT, BAT, RAT, HAT, FAT, TEN, DEN, PEN, HEN.
- $\frac{1}{2}$ What comes before (____b)
- \Rightarrow Write the missing letters.
- \Rightarrow See the pictures and write the three letters name.

Action Words : clapping, reading, writing, sleeping running, looking, washing

MATHS (Revision)

- \Rightarrow Writing of the numbers 14, 15, 16 and 17.
- \Rightarrow Counting of the numbers 14, 15, 16 and 17.
- \Rightarrow Count the object and write the numbers.
- \Rightarrow Match the number with objects.
- \Rightarrow Practice to write the numbers 1 to 17.
- \Rightarrow Ring the correct number of the picture.
- \Rightarrow Write in words 1 to 5.

HINDI (Revision)

- ☆ M I sHk rd ds∨{kjkadksfy[kuk , oaml dk mPpkj.k djukA
- ☆ ckn okys∨{kjka dks fy [kukĂ
- ☆ fp= ds I gh v{kj dks xky djukA
- ☆ nks∨{kj okys 'kinka dksmPpkj.k djuk , oafy [kukA ¼di] cl] Qy] nl] tx] ex] ?kj] uy] gy] Vc½

DECEMBER

ENGLISH (Writing)

- \Rightarrow Writing of the small letters r, s, t, u, v, w, x, y, z.
- \Rightarrow Oral reading of the small letters r, s, t, u, v, w, x, y, z.
- \Rightarrow Practice to write a to q.
- Oral reading and writing of the three letters. Words (Pin, Tin, Lip, Xip, Dot, Hot, Cot, Pot, Fog, Dog, Sun, Tub, Bug, Rug.)
- \Rightarrow Give same shape to the same letter.
- \Rightarrow Write the missing letters.

MATHS (Writing)

- \Rightarrow Counting of the numbers 19 and 20.
- A Practice of the numbers 1 to 20.
- \Rightarrow Tick the bigger objects.
- \Rightarrow Ring the different numbers.
- \Rightarrow Draw as many as.
- \Rightarrow Write in words 6 to 10.
- \Rightarrow Write in words 1 to 10.

HINDI (Writing)

- ☆ e lsK rd dsv{kjkadksfy[kukA
- ☆ d l sHk rd ds∨{kjkadksfy[kusdk ∨H; kl djukA
- ☆ [kkyh txgkadksHkjukA ¼/ I s∨‰
- ☆ nks v{kj okysfp=ka ds uke fy [kukA ½kj] uy] gy] di] Qy] Vc] tx] cl] ex] nl Åu], d]; K] iFk] /ku] ou½

JANUARY

ENGLISH (Writing)

- \Rightarrow Practice to write small letter a to z.
- \Rightarrow Ring all the letters b, f, s, r, n, p etc.
- \Rightarrow Match the letter with letters.
- \Rightarrow Match the letter with pictures.
- \Rightarrow Write first letter of the picture.
- \Rightarrow Ring first letter of the picture.

- ☆ Write missing letters.
- $\stackrel{\scriptstyle \ensuremath{\not\sim}}{\rightarrow} \quad \mbox{Write small letter of capital letters.} \\ A(a), B(b), C(c), D(d) \mbox{ etc.}$

MATHS (Writing)

- \Rightarrow Write the numbers 1 and 20.
- \Rightarrow Match the number with numbers.
- \Rightarrow Match the number with pictures.
- ☆ Ring the numbers 12, 16, 7, 9, 14 etc.
- \Rightarrow Ring correct number of the objects.
- \Rightarrow Draw as many as.
- \Rightarrow Tick the bigger objects.
- \Rightarrow Ring the different numbers.
- \checkmark Write the missing numbers.
- \Rightarrow Write in practice book 21 to 30.
- \Rightarrow Write in words 1 to 10.

HINDI (Writing)

- ☆ d l sK rd ds∨{kjkadksfy[kukA
- ☆ v{kj l s v{kj dksfeykukA
- ☆ v{kj lsfp= dksfeykukA
- ☆ fp= ds i gys ∨{kj dks fy [kukA
- ☆ [kkyh txgkadksHkjukA ¼v I s∨‰
- ☆ fp= ds I gh ∨{kj dks xksy djukA
- ☆ IHkh ∨{kj d] p] V] i] e dks xksy djukA
- ☆ ckn okys∨{kj dksfy[kukA
- \Rightarrow fp=ka ds uke fy [kukA
- ☆ nks∨{kj okys'kCn dksi<uk , oafy[kukA

FEBRUARY

ENGLISH (Revision) MATHS (Revision) HINDI (Revision)

[8]

<u>STORY (Oral)</u> (For Half Yearly Exam)

The Thirsty Crow

A crow was very thirsty. He was looking for water here and there. There was a very little water in it. He had an idea. He picked up some stones and dropped into the pot one by one. Then the water came up. The crow drank the water and flew away happily.

The hare and the Tortoise

One day a hare and a tortoise decided to have a race. The hare ran very fast. The tortoise moved slowly so here went to sleep. The tortoise kept moving slowly. When the hare waked up, The tortoise had already reached the winning post He was 1st.

STORY : (FOR FINAL EXAM) Fox and Grapes

One day a fox saw a bunch of grapes hanging from a vine. He wanted the grapes, so he jumped and jumped again but he could not get the grapes. He said the grapes are sour and walked away.

The Lion and the mouse

One day, a mouse ran over a sleeping lion. The lion woke up and cought the mouse. The mouse said "please leave me, I will save you one day. The lion loughed and freed the mouse.

After some day, a hunter caught the lion. The lion began to roar. The mouse beard the lion and ran to help him. It bit the net with its sharp teeth and set the lion free.

<u>G.K. (Oral)</u>

APRIL / MAY

✤ Greetings and good manners.

<u>JUNE</u>

Name of the fruits

Watermelon, Mango, Grapes, Banana, Orange, Apple.

Name of the vegetables Potato, Tomato, Brinjal, Pumkin, Carrot, Peas.

JULY

Name of the colours Red, Yellow, Blue, Green, Black, White

Parts of body name

Eye, Ear, Nose, Mouth, Neck, Teeth, Tongue, Lips, Chest, Arm, Hand, Leg, Knee, Toe, Foot

AUGUST

✤ Name of the vegetables

Potato, Tomato, Brinjal, Pumkin, Carrot, Peas.

✤ Name of flowers

Rose, Sunflower, Lotus, Lily, Hibiscus, Tulips, Mary Gold

SEPTEMBER

Revision

- 1) Name of the fruits.
- 2) Name of the colours.
- 3) Name of the parts of body.
- 4) Name of the vegetable.

OCTOBER

✤ Name of flowers

Rose, Sunflower, Lotus, Lily, Hibiscus, Tulips, Mary Gold

✤ Name of the fruits

Watermelon, Mango, Grapes, Banana, Orange, Apple.

NOVEMBER

✤ Name of the animals

Lion, Elephant, Dog, Bear, Tiger, Monkey.

✤ Name of the vegetables

Potato, Tomato, Brinjal, Pumkin, Carrot, Peas.

DECEMBER

Name of the birds

Peacock, Parrot, Owl, Pigeon, Ostrich, Sparrow.

Parts of body name

Eye, Ear, Nose, Mouth, Neck, Teeth, Tongue, Lips, Chest, Arm, Hand, Leg, Knee, Toe, Foot

JANUARY

Name of the colours

Red, Yellow, Blue, Green, Black, White.

✤ Name of the vegetables

Potato, Tomato, Brinjal, Pumkin, Carrot, Peas.

FEBRUARY

Revision

Name of the fruits. Name of the vegetables. Name of the colours. Name of the flowers. Name of the animals. Name of the birds. Parts of body's name

<u>Conversation (Oral)</u> <u>APRIL / JUNE</u>

(1) What will you ask for going to washroom ?Ans : May I go to washroom.

(2) What will you ask for going to drink water ?Ans : May I go to drink water.

JULY

(1) What is your name ?

Ans : My name is

(2) What is your father's name ?

Ans : My father's name is

(3) What is your Mother's name ?

Ans : My mother's name is

AUGUST

(1) What is the name of your school ?

Ans : My school name is Holy Cross Pre Primary.

(2) In which class do you study ?

Ans : I study in Nursery.

(3) Who is your Headmistress ?

Ans: My Headmistress is Sr. Kevin.

- (4) Who is your class teacher ?
- Ans : My class teacher is

SEPTEMBER

(1) How many hands do you have ?

Ans: I have two (2) hands.

- (2) How many eyes do you have ?
- Ans : I have two (2) eyes.
- (3) How many legs do you have ?
- Ans : I have two (2) legs.
- (4) How many ears do you have ?
- Ans : I have two (2) ears.
- (5) How many nose do you have ?
- Ans : I have one (1) nose.
- (6) How many fingers do you have ?
- Ans : I have ten (10) fingers.

OCTOBER

- (1) How are you ?
- Ans : I am fine. Thank you.
- (2) Who are you ?

Ans : I am a boy / girl.

- (3) How old are you ?
- Ans : I an three (3) years old.
- (4) Who is your best friend ?
- Ans : My best friend is

NOVEMBER

- (1) Where do you live ?
- Ans : I live in Bokaro Steel City.
- (2) What is your father's Mob. Number ?
- Ans : My father's Mob. No. is
- (3) How many days are there in a week ? Which are they ?
- Ans : There are seven (7) days in a week. They are Sunday, Monday, Tuesday, Wednesday, Thursday, Friday, Saturday.

DECEMBER

Revision.

JANUARY

Revision.

FEBRUARY

Revision.

Value Education (Oral)

JULY

(1) Who is God?

Ans : God is our loving father.

- (2) Where is God ?
- Ans : God is every where.

AUGUST

- (1) Can God see us ?
- Ans : Yes, God can see us.
- (2) Do you love God ?
- Ans: Yes, I love God.

SEPTEMBER

- (1) Who made you ?
- Ans: God made me.
- (2) Who made the sky ?
- Ans : God made the sky.

OCTOBER

(1) Do, you love your mummy papa ?Ans : Yes, I love my mummy papa.

(2) Do you love your dada dadi ?

Ans : Yes, I love my dada dadi.

(3) Do you love your teacher ?

Ans : Yes, I love my teacher.

(4) Do you love your friends ?

Ans : Yes, I love my friends.

NOVEMBER

- (1) Do, you keep your things nicely ?
- Ans : Yes, I keep my things nicely. Like a pencil bag box.
- (2) Do you keep your classroom clean ?
- Ans : Yes, I keep my classroom clean.

DECEMBER

- (1) Do, you keep your things nicely ?
- Ans : Yes, I keep my things nicely. Like a pencil bag box.
- (2) Do you keep your classroom clean ?
- Ans : Yes, I keep my classroom clean.

JANUARY

Revision.

FEBRUARY

Revision.

Drawing Craft

APRIL - MAY

Drawing - Making circle, triangle on the floor on the sand.

JUNE

Drawing - Sun Craft - Paper Fan

JULY

Drawing - Ball, Mango

Craft - Cut and paste (paper work)

AUGUST

Drawing - Flag

Craft - Plam print, Thumb print

<u>SEPTEMBER</u>

Drawing - Kite, Tree

Craft - Potato print

OCTOBER

Drawing - House

Craft - Onion print

NOVEMBER

Drawing - Fish

Craft - Leaf print, Lady's finger print

DECEMBER

Drawing - X-mas tree Craft - Thread print

JANUARY

Drawing - Scenery Craft - Blow print

Songs & Rhymes (Oral) <u>APRIL - MAY</u>

Hindi Songs & Rhymes	-	egih I kjh cùk[kaj dgk; g\$dgk; g\$ eNyh&eNyh] /kkch vk; k] fpfM+ k fpfM+ k], d VekVj nkspog} cmj ekek] gkFkh jktk] NksVh fpfM+ k
English Songs & Rhymes	-	Left to the window, Teddy bear, Are you sleeping, Mymmy Daddy, Johnny Johnny, Twinkle-twinkle, Early to bed, Rolly Rolly

APRIL - MAY

Hindi Songs & Rhymes	-	fpfM+k fpfM+k] ,d VekVj] Hkkywp<+x;k igkM+ij
English Songs & Rhymes	-	Teddy bear, Rolly Rolly, Bits of paper.

JULY

Hindi Songs & Rhymes

- English Songs & Rhymes
- e3kk xjt} D; k re l krs dkxt ds VqdMs
- I hear thunder, Roses are red, hot chapati. Ten Rossy apple

AUGUST

Hindi Songs & Rhymes	-	, d dk\$vk] pink ekek] eNyh jkuh] i kuh cj l s >e&>e
English Songs & Rhymes	-	Butterfly, Rain Rain, Two little hands, My red Balloon.

SEPTEMBER

- Hindi Songs & Rhymes pank ekek , d l eqe m l ds vanj] Nks/h fpfM+k] eNyh jkuh
- English Songs & Rhymes Roses are red, Chee-Chee-Chee, Rain Rain, Rolly, Rolly

OCTOBER

- Hindi Songs & Rhymes vkt 'kke dks | kr ct} vkvks ptul fcYyh [kth] pykspy py
- English Songs & Rhymes Chee-Chee, five little ducks, Johnny Johnny, Twinkle-Twinkle, Early to bed.

NOVEMBER

Hindi Songs & Rhymes	-	Åij i{[kk pyrk g§]/kksch vk;k] D;k ræl ksr§], d VekVj] nkspogs
English Songs & Rhymes	-	Two little hands, My red balloon, Water Melon

DECEMBER

Hindi

- [khLr t;arh xkuk

[18]

1-	n§ kks	1 1	kj	ea
----	--------	-----	----	----

2- pij gSpUnk ------

- Christmas Songs 1. Jingle bell

2. Sing Noel

JANUARY

Hindi	-	nskHkfDr xkuk
		1- ullgk e l jgk
		2- fglln dsge cPps
		3- rhu jæ dk

FEBRUARY

Hindi Songs & Rhymes	-	Revision
English Songs & Rhymes	-	Revision

English

SONG (HINDI) (ENGLISH)

SONG (HINDI) (ENGLISH)

Speaking Skill [Puja Holiday] Holydays home work.

APRIL

1. Stand up sit down, sit nicely. Hands at your back, sit straight, come here, go there, Walk fast, walk on the red [Yellow] line keep both feet together. Pull up your socks.

MAY

2. Good morning, Sister Kevin [mam—] mummy, Papa Dadu, Dadee, uncle aunty ——. Good bye. Things in the class room, things in your bed room, in your kitchen in the garden, in the play ground, in the park.

<u>JUNE</u>

3. Thank you. Sorry, please give me, may I go——. may I have pencil, book, rubber, scale. Listen to me, sit quietly.

JULY

4. How are you ? I am fine, thank you and how are you ? You are welcome. Are you sick ? What happened, why are you crying ? Smile.

AUGUST

5. Go and wash your hands. Wipe your face. Tuck your shirt in your pant. Clean you nose. Keep your Tiffin on your lap. Eat nicely, don't throw your chapatti. Finish it.... Finish your Tiffin, finish your homework, go out to play, go to the playground, go to your class.

SEPTEMBER

Bring me a Pencil, a book, your bag, run fast, and make a straight line. Move this side, take distance, go wash your hands. Go to the office, Go to Miss——. go and call Samir. Call didi, Call Kumar uncle

OCTOBER

7. Show me you book, your copy, your bag, you nails, your fingers, head [parts of the body.

NOVEMBER

8. Count up to five, ten[20,25,50—] do this after me, do it again, say this after me, say it again. Can you hear me ? I can't hear, say it once more. Now it is you turn.

DECEMBER

9. Pick it up, put it away, throw it in the dustbin, what happened ? go and say sorry, don't do it again. Good success. Congrats.



Our Self

My name is I am a boy/girl.

I have two legs, I walk with my legs I have two hands, I write with my hands.

I have two eyes I see with my eyes.

I have one mouth I talk with my mouth.

PICTURE READING

Cow

Mango

Cow is a pet animal Cow has four(4) legs. Cow has two(2) ears. Cow has one(1) tail. Cow eats grass. Cow gives us milk. Mango is fruit. Mango is yellow Mango is sweet I like mango.

<u>Sun</u>

Sun is red Sun is Hot Sun is round Sun gives us light

<u>The Apple</u>

The apple is a fruit. Apple is red. Apple is a good fruit. I like to eat apple. Some apples are big. Some apples are small.

SONGS

LEFT TO THE WINDOW

Left to the window Right to the door Up to the celling Down to the floor.

ROW ROW ROW

Row row row your boat Gently down the stream Merrily merrily merrily Life is but a dream

BITS OF PAPER

Bits of paper, Bits of paper Lying on the ground - 2 Makes the place untidy - 2 Pick them up - 2

ARE YOU SLEEPING

Are you sleeping - 2 Brother John - 2 Morning bells are ringing - 2 Ding Dong Ding - 2

I HEAR THUNDER

I hear thunder - 2 oh! don't you? Oh don't you? Pitter, Patter rain drops -2 I'm wet through

MUMMY DADDY

Mummy Daddy - 2 I love you - 2 see the baby dancing - 2 Dance for you - 2

HOT CHAPATHI

Hot Chapati - 2 Ready in the kitchen - 2 Really they are very nice - 2 Hurry up please.

TEDDY BEAR

Teddy bear teddy bear turn around Teddy bear teddy bear touch the ground Teddy bear teddy bear polish your shoes Teddy bear teddy bear go to school.

TEN ROSY APPLES

Ten rossy apples - 2 High upon a tree - 2 strictly hidden - 2 No one can see - 2 Bow when the wind blows Rocking to and fro - 2 These rosy apples - 2 I must eat, you must eat.

MY RED BALLOON

My red balloon - 3 Fly high - 3 I jumped up high to catch the sky But could not catch the sky.

RHYMES

JOHNNY JOHNNY

Johnny, Johnny, yes pappa Eating sugar, no pappa Telling lies no pappa Open your mouth Ha, ha, ha.

TWINKLE TWINKLE

Twinkle, twinkle little star How I wonder what you are, Up above the world so high Like a diamond in the sky.

WATER MELON

Water Melon - 2 Papaya - 2 Chiku - 3 Fruit Salad - 2





58 59

1,< -35 9





dfork **25**



b4 405 < 53)

555

Х

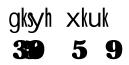
Х

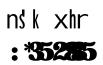
355 55







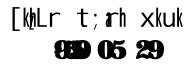




3* 982 1 9

: 0 5





83 *5

5 9 < 0

<u>dfork</u> \$55 **5**5

, d dk\$vk I; kI k FkkA ?kMs•eaikuh Fkk\$Mk+ FkkA dk\$osusMkyh dadM}ikuh ∨k; k Åij dk\$osusih; k ikuh [kRe gkpZ dgkuhA

&5

fpfM+k eq>scuk nksjke] I qnj i {k yxk nksjkeA Mky&Mky ij tkÅxh] ehBsxhr I qukÅxhA

< 5

frryh jkuh] frryh jkuh] gedksgkxh ckr crkuhA dgkį jškeh di M&ik,] rwgSfdl jktk dh jkuh \

<

frryh mMH cl isp<H IhV uk feyk jkusyxhA Mkboj uscksyk vk tk egisikl] frryh cksyh gV cnek'kA



9 - **5** 1: 5P9

ikyd enyh yky VekVj] xktj I; kt vkj popUnj th Hkj dj ge [kk, æs I gr [koc cuk, æß

59

fVe fVe fVe fVe djrsrkj} vkl eku eapedarkj& ulga ulga I; kjs I; kj} plink dsgSjkt ngykj&

39

d\$ h etsdh gkyh vkb} pkjkavkj [kqkh g\$ NkbA ukpaxkoadmaHkkb] I cdsfny ea [kqkh I ekbA

<u>dfork</u> ~eNyh jkuh**

eNyhjkuh] eNyhjkuh] D; kaihrhgksB&Mkikuh InhZgkstk; schropdks MkODVjvodyvk; sc} eksVhlopZyxk; scs vrerihukB&Mkikuh MkODVjvodyvk; sc&

~Nkt/h fpfM+; k**

NkV/h fpfM+k] NkV/h fpfM+k i M+i j c B h g A $\lor k rq \lor k \lor k j crk D; k rq x krh g J$ NkV/h fpfM+k] NkV/h fpfM+k i M+i j ------AA b Z k g S i e b Z k g S i et k s e a x krh g A

"dkxt ds V¢dM¥"

dkxt dsVqdM&& 2 eshku eshe eshku esh fdrus xans yxrs & 2 mBkyks & 2